

# ADVISER (Ed-Fi) Terminology

- Course NDE provides this, defined only by the state Course Code
- Course Offering SIS provides, defined by Course Code + Term Code
  - This is where Instructional Time Planned is reported
- Section SIS provides, defined by Course Code + Term Code + Teacher + Section Number
  - Contians the Section Delivery (distance learning etc.)
- Student Section SIS provides, defined by everything above plus the Student ID
  - Contains the Attempt Status (fail etc.), and Dual Credit flag



#### ADVISER Instructional Units Review

 Data is grouped by state course code, and unique term codes (which allows us to handle year long courses that have been split into semesters), minutes are converted to IUs, then summed:

| School      | State Course Code    | Term       | Minutes |         | IUs   |
|-------------|----------------------|------------|---------|---------|-------|
| 00-0000-001 | <mark>05</mark> 0021 | Year Long  | 7632    | / 900 = | 8.48  |
| 00-0000-001 | <mark>05</mark> 0022 | Semester 1 | 3766    | / 900 = | 4.18  |
| 00-0000-001 | <mark>05</mark> 0022 | Semester 2 | 3866    | / 900 = | 4.30  |
|             | 05 = English         |            |         |         | 16.96 |

- We are finding many Powerschool districts have double the expected IUs for year long courses
  - Powerschool's field for collecting minutes is on their Course page, but Ed-Fi collects the data at the Course Offering level
  - NebPS support recommending halving the minutes for the year long courses that are reported this way
  - Will discuss this with the Accreditation office



#### ADVISER Instructional Units Review

- Other things to note based on questions we've received:
  - Instructional units calculated for any single course code maxes out at 10.0 units as that is a full year
    - Course that are getting double counted as mentioned would be changed down to 10 units from ~19
  - Instructional Unit requirements are based around planned time for courses, not actual time
  - Instructional Hours requirements are based on actual time spent in session during the year, is collected in the CDC:

| INSTRUCTIONAL PROGRAM HOURS: (Report in whole numbers hours actually in session - not just scheduled.) IMPORTANT: See Instructions if you do NOT meet minimum hours. |                                                                                      |                                     |                                    |                                   |  |
|----------------------------------------------------------------------------------------------------------------------------------------------------------------------|--------------------------------------------------------------------------------------|-------------------------------------|------------------------------------|-----------------------------------|--|
| GRADES                                                                                                                                                               |                                                                                      |                                     |                                    |                                   |  |
| (Report hours in whole numbers.)                                                                                                                                     |                                                                                      |                                     |                                    |                                   |  |
| Full Day Pre-Kindergarten (Qualified and/or grant funded minimum hours 450)                                                                                          | Part Day<br>Pre-Kindergarten<br>(Qualified and/or grant<br>funded minimum hours 450) | Kindergarten<br>(minimum hours 400) | Elementary<br>(minimum hours 1032) | Secondary<br>(minimum hours 1080) |  |
| 0                                                                                                                                                                    | 0                                                                                    | 0                                   | 0                                  | 1288                              |  |

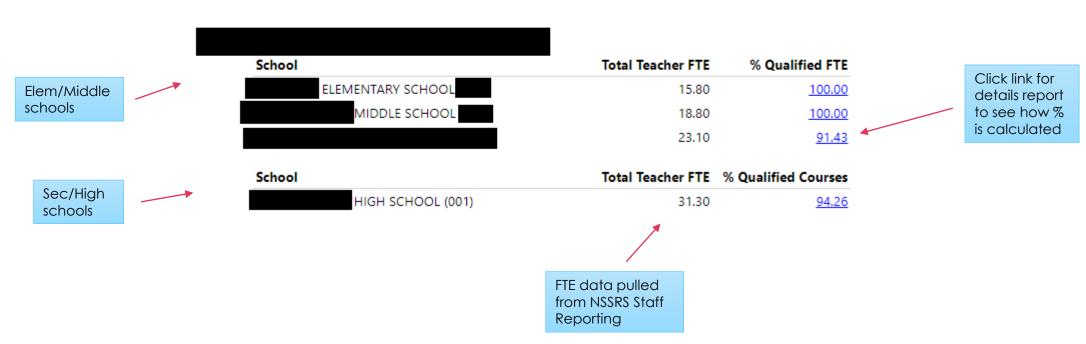
 The new Teachers Properly Endorsed Percentage report is now available in ADVISER Validation

| PEROPE     | DESCRIPTION                                                                                                                                                    | D. I. | DEMEN    |
|------------|----------------------------------------------------------------------------------------------------------------------------------------------------------------|-------|----------|
| REPORT     | DESCRIPTION                                                                                                                                                    | Roles | REVIEW   |
| Teachers   | Percentage of courses taught by teachers who are fully endorsed (content and grade level) to                                                                   |       | Year-End |
| Properly   | teach the courses. The count of courses here is defined by unique state course codes and term                                                                  |       |          |
| ndorsed    | codes. Elementary/Middle school percentages are prorated by FTE for part time teachers. This                                                                   |       |          |
| Percentage | data is updated overnight based on submitted course offering data for sections that include a primary teacher and at least one student that has not withdrawn. |       |          |

 Like the IUs report, this is another report that Accreditation has previously used internally to verify Rule 10 compliance

#### **Teachers Properly Endorsed Percentages**

2022-2023

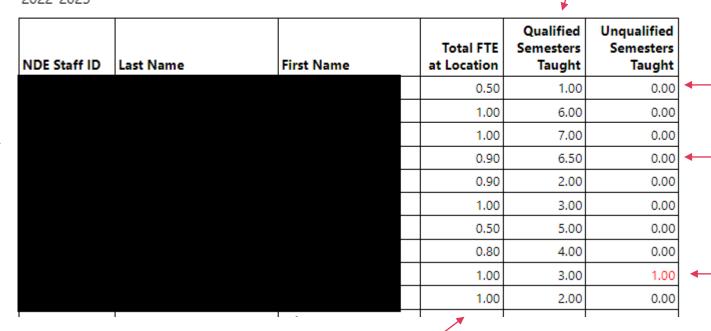


#### Teachers Properly Endorsed Detail

2022-2023

The teachers' courses are split into a count of distinct state course codes + term codes (similar to IUs, but does NOT use planned minutes) and represented as the number of semesters

Staff reported as primary teacher on courses with students



Taught 1 semester of 1 course

Taught 3 different year long courses + 1 more quarter course = 6 ½ semesters

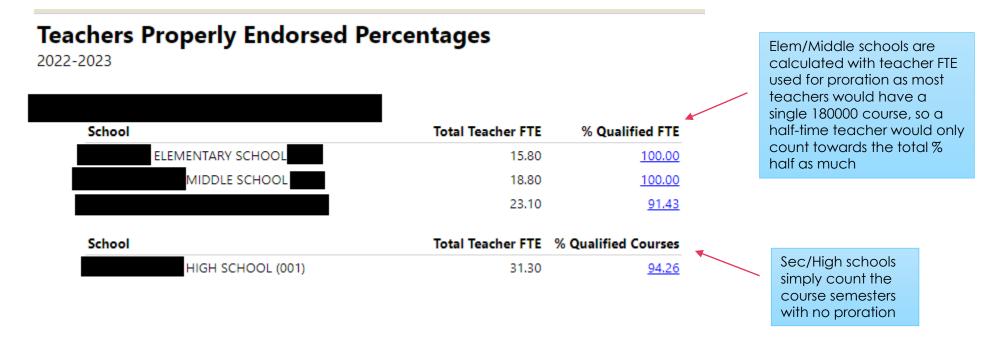
Taught 1 semester of 3 courses, but one of the courses is flagged as either Not Endorsed or Endorsed at Wrong Level

FTE only used for Elem/Middle schools

 Any teachers with some courses marked as red (unqualified) should also appear in this NSSRS Validation report:

|                                                       |                    | 4/1-2432.                                                                                                                                                                                                                                                                                                                                                                                                           |
|-------------------------------------------------------|--------------------|---------------------------------------------------------------------------------------------------------------------------------------------------------------------------------------------------------------------------------------------------------------------------------------------------------------------------------------------------------------------------------------------------------------------|
| Teachers Assigned Out<br>Of Endorsed Area or<br>Level | <u>View Report</u> | ADVISER student course data, using the NDE Staff ID, is checked with the Teacher Certification database to see if staff hold the appropriate endorsements and levels of endorsement to validate a district/system's compliance with Rule 10 or Rule 14 teacher endorsement percentages. If you have any questions, please contact the Office of Accountability, Accreditation and Program Approval at 402-405-4098. |
|                                                       |                    |                                                                                                                                                                                                                                                                                                                                                                                                                     |

| 4   1   of 2   ▶    4   Find   Next             |  |  |  |  |
|-------------------------------------------------|--|--|--|--|
| Nebraska Department of Education                |  |  |  |  |
| TEACHERS ASSIGNED OUT OF ENDORSED AREA OR LEVEL |  |  |  |  |
| School Year: 2022-2023                          |  |  |  |  |
| District:                                       |  |  |  |  |
| Location:                                       |  |  |  |  |



#### • From Rule 10:

<u>007.01A</u> Computed on a full-time equivalency basis, a minimum of 95 percent of the teachers in the elementary grades are assigned to areas for which they hold certificates having appropriate endorsements pursuant to 92 NAC 24.

<u>007.02A</u> Computed on a full-time equivalency, at least 90 percent of the teachers in middle grades hold one of the following endorsements or meet the provisions of Sections 007.02A1a or 007.02A4:

<u>007.03A</u> At least 80 percent of the instructional units offered in secondary grades during the regular school term are assigned to teachers who hold certificates having appropriate endorsements issued pursuant to 92 NAC 24. If 92 NAC 24 does not provide an endorsement designated for a particular course or subject area, any teacher holding a regular certificate may instruct such course without penalty to the school system. Teachers holding a subject endorsement are considered appropriately endorsed for any other subject within the broad field if they annually acquire, prior to the opening of school, six credit hours toward the subject endorsement or the broad field endorsement.

#### 尽 What's next in 2022-2023

• Reminder: first 2022-2023 P-EBT collection date is next week

| Benefit Months                               | Deadline to Upload<br>Data in the NDE<br>Portal | Date NDE Provides<br>Data to DHHS | Issuance Dates  |
|----------------------------------------------|-------------------------------------------------|-----------------------------------|-----------------|
| Fall Semester (August<br>2022-December 2022) | May 15, 2023                                    | May 22, 2023                      | June 22, 2023   |
| Spring Semester (January<br>2023 – May 2023) | June 30, 2023                                   | July 10, 2023                     | August 15, 2023 |

• Summer 2023 collection date scheduled for July 28, 2023

## Thank You For Joining!

Any other general ADVISER topics to discuss or questions? Please submit through the Zoom Q&A window now

Max Reiner – <u>max.reiner@nebraska.gov</u> NDE Service Desk – <u>ADVISERHelp@nebraskacloud.org</u>